AESKULISA Thrombin-A

REF 3213

Instruction manual

Contents

1. Intended Use	1
2. Clinical Applications and Principle of the Assay	1
3. Kit Contents	2
4. Storage and Shelf Life	2
5. Precautions of Use	3
6. Sample Collection, Handling and Storage	3
7. Assay Procedure	4
8. Quantitative and Qualitative Interpretation	5
9. Technical Data	6
10. Performance Data	6-7
11. Literature	7
A : Pipetting scheme	8
B : Test Procedure	9

1. Intended Use

AESKULISA Thrombin-A is a solid phase enzyme immunoassay employing native human thrombin for the quantitative and qualitative detection of IgA antibodies against thrombin in human serum.

The assay is a tool in the diagnosis of the anti-phospholipid syndrome (APS).

2. Clinical Application and Principle of the Assay

Thrombin is not a normal constituent of the circulating blood. It is generated by the catalytic cleavage of its plasma precursor, prothrombin (factor II), by the activated Stuart factor (factor Xa). This is the final step of the intrinsic and extrinsic pathways of coagulation. The transformation requires the presence of an activated cofactor, factor Va, released from factor V by thrombin itself, and whose binding to pro-thrombin accelerates the activity of factor Xa in a non-enzymatic manner.

Thrombin is a glycoprotein formed by two peptides chains of 36 and 259 amino-acids linked by disulfure bonds. Three important sites have been identified on the surface of the enzyme: The catalytic site that confers to the molecule its serine protease activity, the exosite one responsible for the binding of the substrate (fibrinogen or thrombin receptor) and the exosite two responsible for the binding of antithrombin III and inactivation of thrombin. Thrombin is, however, more than a simple plasma enzyme. Its properties to stimulate platelets and cause them to expand aggregate and release components of the alpha and dense granules were recognized earlier on.

The presence of anti-thrombin antibodies has been associated with the clinical features of the socalled antiphospholipid syndrome (APS). Anti-Thrombin antibodies seem to correlate with deep venous thrombosis.

Principle of the test

Serum samples diluted 1:101 are incubated in the microplates coated with the specific antigen. Patient's antibodies, if present in the specimen, bind to the antigen. The unbound fraction is washed off in the following step. Afterwards anti-human immunoglobulins conjugated to horseradish peroxidase (conjugate) are incubated and react with the antigen-antibody complex of the samples in the microplates. Unbound conjugate is washed off in the following step. Addition of TMB-substrate generates an enzymatic colorimetric (blue) reaction, which is stopped by diluted acid (color changes to yellow). The rate of color formation from the chromogen is a function of the amount of conjugate bound to the antigen-antibody complex and this is proportional to the initial concentration of the respective antibodies in the patient sample.

3. Kit Contents

To be reconstituted:

5x Sample Buffer	1 vial, 20 ml - 5x concentrated (capped white: yellow solution) Containing: Tris, NaCl, BSA, sodium azide < 0.1% (preservative)
50x Wash Buffer	1 vial, 20 ml - 50x concentrated (capped white: green solution) Containing: Tris, NaCl, Tween 20, sodium azide < 0.1% (preservative)
Ready to use:	
Negative Control	1 vial, 1.5 ml (capped green: colorless solution) Containing: Human serum (diluted), sodium azide < 0.1% (preservative)
Positive Control	1 vial, 1.5 ml (capped red: yellow solution) Containing: Human serum (diluted), sodium azide < 0.1% (preservative)
Cut-off Calibrator	1 vial, 1.5 ml (capped blue: yellow solution) Containing: Human serum (diluted), Sodium azide < 0.1% (preservative)
Calibrators	6 vials, 1.5 ml each 0, 3, 10, 30, 100, 300 U/ml (color increasing with concentration: yellow solutions) Containing: Human serum (diluted), sodium azide < 0.1% (preservative)
Conjugate	1 vial,15 ml IgA (capped red: red solution) Containing: Anti-human immunoglobulins conjugated to horseradish peroxidase
TMB Substrate	1 vial, 15 ml (capped black) Containing: Stabilized TMB/H2O2
Stop Solution	1 vial, 15 ml (capped white: colorless solution) Containing: 1M Hydrochloric Acid
Microtiterplate	12x8 well strips with breakaway microwells Coating see paragraph 1

Material required but not provided:

Microtiter plate reader 450 nm reading filter and optional 620 nm reference filter (600-690 nm). Glass ware(cylinder 100-1000ml), test tubes for dilutions. Vortex mixer, precision pipettes (10, 100, 200, 500, 1000 μ l) or adjustable multipipette (100-1000ml). Microplate washing device (300 μ l repeating or multi-channel pipette or automated system), adsorbent paper.

Our tests are designed to be used with purified water according to the definition of the United States Pharmacopeia (USP 26 - NF 21) and the European Pharmacopeia (Eur.Ph. 4th ed.).

4. Storage and Shelf Life

Store all reagents and the microplate at 2-8°C/35-46°F, in their original containers. Once prepared, reconstituted solutions are stable for 1 month at 4°C/39°F, at least. *Reagents and the microplate shall be used within the expiry date indicated on each component, only. Avoid intense exposure of TMB solution to light. Store microplates in designated foil, including the desiccant, and seal tightly.*

5.1 Health hazard data

THIS PRODUCT IS FOR IN VITRO DIAGNOSTIC USE ONLY. Thus, only staff trained and specially advised in methods of in vitro diagnostics may perform the kit. Although this product is not considered particularly toxic or dangerous in conditions of normal use, refer to the following for maximum safety :

Recommendations and precautions

This kit contains potentially hazardous components. Though kit reagents are not classified being irritant to eyes and skin we recommend to avoid contact with eyes and skin and wear disposable gloves.

WARNING ! Calibrators, Controls and Buffers contain sodium azide (NaN_3) as a preservative. NaN_3 may be toxic if ingested or adsorbed by skin or eyes. NaN_3 may react with lead and copper plumbing to form highly explosive metal azides. On disposal, flush with a large volume of water to prevent azide build-up. Please refer to decontamination procedures as outlined by CDC or other local/national guidelines.

Do not smoke, eat or drink when manipulating the kit.

Do not pipette by mouth.

All human source material used for some reagents of this kit (controls, standards e.g.) has been tested by approved methods and found negative for HbsAg, Hepatitis C and HIV 1. However, no test can guarantee the absence of viral agents in such material completely. Thus handle kit controls, standards and patient samples as if capable of transmitting infectious diseases and according to national requirements.

5.2 General directions for use

Do not mix or substitute reagents or microplates from different lot numbers. This may lead to variations in the results.

Allow all components to reach room temperature (20-32°C/68-89.6°F) before use, mix well and follow the recommended incubation scheme for an optimum performance of the test.

Incubation: We recommend test performance at 30°C/86°F for automated systems.

Never expose components to higher temperature than 37°C/ 98.6 °F.

Always pipette substrate solution with brand new tips only. Protect this reagent from light. Never pipette conjugate with tips used with other reagents prior.

A definite clinical diagnosis should not be based on the results of the performed test only, but should be made by the physician after all clinical and laboratory findings have been evaluated. The diagnosis is to be verified using different diagnostic methods.

6. Sample Collection, Handling and Storage

Use preferentially freshly collected serum samples. Blood withdrawal must follow national requirements.

Do not use icteric, lipemic, hemolysed or bacterially contaminated samples. Sera with particles should be cleared by low speed centrifugation (<1000 x g). Blood samples should be collected in clean, dry and empty tubes. After separation, the serum samples should be used immediately, respectively stored tightly closed at 2-8°C/35-46°F up to three days, or frozen at -20°C/-4°F for longer periods.

7.1 Preparations prior to pipetting

Dilute concentrated reagents:

Dilute the concentrated sample buffer 1:5 with distilled water (e.g. 20 ml plus 80 ml). Dilute the concentrated wash buffer 1:50 with distilled water (e.g. 20 ml plus 980 ml).

Samples:

Dilute serum samples 1:101 with sample buffer (1x) e.g. 1000 μ l sample buffer (1x) + 10 μ l serum. Mix well !

Washing:

Prepare 20 ml of diluted wash buffer (1x) per 8 wells or 200 ml for 96 wells e.g. 4 ml concentrate plus 196 ml distilled water.

Automated washing:

Consider excess volumes required for setting up the instrument and dead volume of robot pipette.

Manual washing:

Discard liquid from wells by inverting the plate. Knock the microwell frame with wells downside vigorously on clean adsorbent paper. Pipette 300 μ l of diluted wash buffer into each well, wait for 20 seconds. Repeat the whole procedure twice again.

Microplates:

Calculate the number of wells required for the test. Remove unused wells from the frame, replace and store in the provided plastic bag, together with desiccant, seal tightly (2-8°C/35-46°F).

7.2 Work flow

For pipetting scheme see Annex A, for the test procedure see Annex B We recommend pipetting samples and calibrators in duplicate. Cut-off calibrator should be used for qualitative testing only.

- Pipette 100 µl of each patient's diluted serum into the designated microwells.
- Pipette 100 µl calibrators OR cut-off calibrator and negative and positive controls into the designated wells.
- Incubate for 30 minutes at 20-32°C/68-89.6°F.
- Wash 3x with 300 µl washing buffer (diluted 1:50).
- Pipette 100 µl conjugate into each well.
- Incubate for 30 minutes at 20-32°C/68-89.6°F.
- Wash 3x with 300 µl washing buffer (diluted 1:50).
- Pipette 100 µl TMB substrate into each well.
- Incubate for 30 minutes at 20-32°C/68-89.6°F, protected from intense light.
- Pipette 100 µl stop solution into each well, using the same order as pipetting the substrate.
- Incubate 5 minutes minimum.
- Agitate plate carefully for 5 sec.
- Read absorbance at 450 nm (optionally 450/620 nm) within 30 minutes.

8. Quantitative and Qualitative Interpretation

For **quantitative interpretation** establish the standard curve by plotting the **optical density (OD) of each calibrator (y-axis)** with respect to the corresponding concentration values in **U/ml (x-axis)**. For best results we recommend log/lin coordinates and 4-Parameter Fit. From the OD of each sample, read the corresponding antibody concentrations expressed in **U/ml**.

Normal Range	Equivocal Range	Positive Results
< 12 U/ml	12 - 18 U/ml	>18 U/ml

Example of a standard curve

We recommend pipetting calibrators in parallel for each run.

Calibrators IgA	OD 450/620 nm	CV % (Variation)
0 U/ml	0.029	2.3
3 U/ml	0.145	3.1
10 U/ml	0.266	1.3
30 U/ml	0.556	7.1
100 U/ml	1.145	2.8
300 U/ml	2.025	0.1

Example of calculation

Patient	Replicate (OD)	Mean (OD)	Result (U/ml)
P 01	1.360/1.328	1.344	129.0
P 02	0.782/0.853	0.818	54.9

For lot specific data, see enclosed quality control leaflet. Medical laboratories might perform an inhouse Quality Control by using own controls and/or internal pooled sera, as foreseen by EU regulations.

Do not use this example for interpreting patients results!

Each laboratory should establish its own normal range based upon its own techniques, controls, equipment and patient population according to their own established procedures.

For qualitative interpretation read the optical density of the cut-off calibrator and the patient samples. Compare patient'sOD with the OD of the cut-off calibrator. For qualitative interpretation we recommend to consider sera within a range of 20% around the cut-off value as equivocal. All samples with higher ODs are considered positive, samples with lower ODs are considered negative.

Negative:	OD patient < 0.8 x OD cut-off
Equivocal:	$0.8 \times OD_{cut-off} \le OD_{patient} \le 1.2 \times OD_{cut-off}$
Positive	OD patient > 1.2 x OD cut-off

9. Technical Data

Sample material:	serum
Sample volume:	10 μ l of sample diluted 1:101 with 1x sample buffer
Total incubation time:	90 minutes at 20-32°C/68-89.6°F
Calibration range:	0-300 U/ml
Analytical sensitivity:	1.0 U/ml
Storage:	at 2-8°C/ 35-46°F use original vials, only
Number of determinations:	96 tests

10. Performance Data

10.1 Analytical sensitivity

Testing sample buffer 30 times on AESKULISA Thrombin-A gave an analytical sensivity of 1.0 U/ml.

10.2 Specificity and sensitivity

The microplate is coated with **native human thrombin.** No crossreactivities to other autoantigens have been found. The *AESKULISA* Thrombin test exhibits a diagnostic specificity of 100%. The *AES-KULISA* Thrombin test exhibits a diagnostic sensitivity of 90%.

10.3 Linearity

Chosen sera have been tested with this kit and found to dilute linearly. However, due to the heterogeneous nature of human autoantibodies there might be samples that do not follow this rule.

		measured	expected	
Sample	Dilution	concentration	concentration	Recovery
No.	Factor	(U/ml)	(U/ml)	(%)
1	1 / 100	202.3	200.0	101.0
	1 / 200	98.4	100.0	98.4
	1 / 400	52.3	50.0	104.6
	1 / 800	23.4	25.0	93.6
2	1 / 100	85.0	86.0	98.8
	1 / 200	41.4	43.0	96.3
	1 / 400	19.6	21.5	91.2
	1 / 800	10.1	10.8	93.5

10.4 Precision

To determine the precision of the assay, the variability (intra and inter-assay) was assessed by examining its reproducibility on three serum samples selected to represent a range over the standard curve.

In	tra-Assa	ay
Sample	Mean	CV
No.	(U/ml)	(%)
1	20.7	1.2
2	45.2	3.1
3	114.5	6.8

In	ter-Assa	ay
Sample	Mean	CV
No.	(U/ml)	(%)
1	18.4	1.8
2	47.5	2.6
3	126.4	6.5

10.5 Calibration

Due to the lack of international reference calibration this assay is calibrated in arbitrary units (U/ml).

11. Literature

1. Jungermann K, Möhler H.

Biochemie. Springer Verlag Berlin Heidelberg New York.

ANNEX A: Pipetting scheme

We suggest pipetting calibrators, controls and samples as follows: For **quantitative interpretation** use calibrators to establish a standard curve. For **qualitative interpretation** use cut-off calibrator.

	-	antitat i s to est		-			-	alitativ ibrator	e inter	pretati	on use	cut-
	1	2	3	4	5	6	7	8	9	10	11	12
Α	CalA	CalE	P1				NC	P2				
В	CalA	CalE	P1				NC	P2				
С	CalB	CalF	P2				CC	P3				
D	CalB	CalF	P2				CC	P3				
Е	CalC	PC	P3				PC					
F	CalC	PC	P3				PC					
G	CalD	NC					P1					
Н	CalD	NC					P1					

CalA: calibrator A, CalB: calibrator B, CalC: calibrator C, CalD: calibrator D, CalE: calibrator E, CalF: calibrator F

PC: positive control

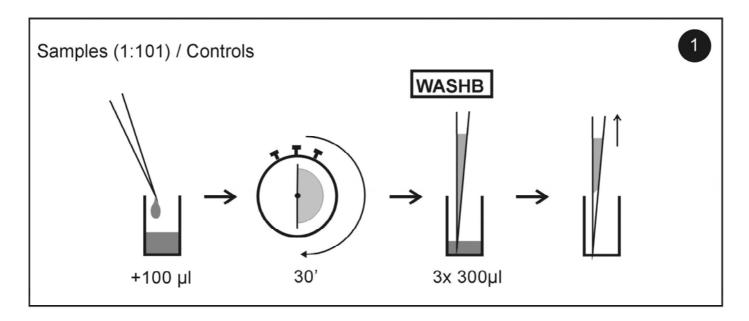
NC: negative control

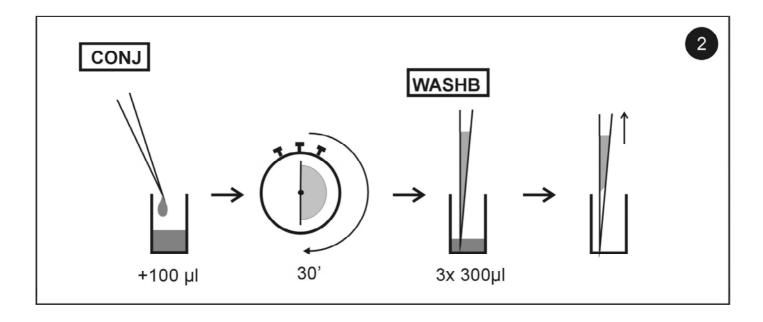
CC: Cut-off calibrator

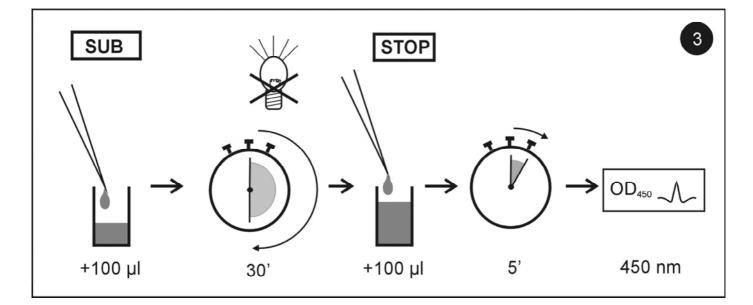
- P1: patient 1
- P2: patient 2

P3: patient 3

Annex B: Test Procedure







Assay/Test:				Incubation / Inkub. :	[nkub. :		min		Date/	Date/ Datum:		
lemperatur	Temperature/Temperatur:	ur:	۰F	°C		2.	min	S	Signature/Unterschrift	nterschrift		
Name:						3	min	2				
	1	2	3	4	5	9	L	8	6	10	11	12
Α												
В												
C												
D												
Ц												
F												
G												
Н												

	 Diagnosi in vitro Deve dia magnitudi antitati 	 For in vitro diagnostic use
	 Pour diagnostic in vitro In Vitro Diagnostikum 	 Para uso diagnóstico in vitro In Vitro Διαγνωστικό μέσο
	 Para uso Diagnóstico in vitro 	
	♦ Numero d'ordine	 Cataloge number
	 Référence Catalogue 	 Numéro de catálogo
REF	♦ Bestellnummer	 Αριθμός παραγγελίας
	 Número de catálogo 	
	 Descrizione lotto 	♦ Lot
LOT	♦ Lot	♦ Lote
LOT	Chargen Bezeichnung	 Χαρακτηρισμός παρτίδας
	◆ Lote	
"	 Conformità europea Déclaration CE de Conformité 	 EC Declaration of Conformity Declaración CE de Conformidad
(€	 Europäische Konformität 	 Ευρωπαϊκή συμφωνία
	 Déclaração CE de Conformidade 	
	♦ 96 determinazioni	♦ 96 tests
\96/	♦ 96 tests	 ♦ 96 pruebas
	 96 Bestimmungen 	 96 προσδιορισμοί
	♦ 96 Testes	
	 Rispettare le istruzioni per l'uso 	 See instructions for use
i	 Voir les instructions d'utilisation 	 Ver las instrucciones de uso
	Gebrauchsanweisung beachten	 Λάβετε υπόψη τις οδηγίες χρήσης
50	 Ver as instrucões de uso Da utilizzarsi entro 	▲ Use by
	Da utilizzarsi entro Utilise avant le	 ♦ Use by ♦ Utilizar antes de
<u>> ></u>	 Utilise avant le Verwendbar bis 	 Οτιίzar antes de Χρήση μέχρι
	 Verwendbarbis Utilizar antes de 	· velotieve
	 Conservare a 2-8°C 	♦ Store at 2-8°C (35-46°F)
D -+8°C	 Conservare a 2-8°C Conserver à 2-8°C 	 ♦ Store at 2-8°C (35-46°F) ♦ Conservar a 2-8°C
+2°C/	 Conserver a 2-8 C ◆ Lagerung bei 2-8°C 	 Φυλάσσεται στους 2-8°C
(U)	 Conservar entre 2-8°C 	· · · · · · · · ·
	 Prodotto da 	 Manufactured by
	♦ Fabriqué par	 Fabricado por
	 Hergestellt von 	 Κατασκευάζεται από
	 Fabricado por 	
	 Calibratore cut-off 	 Cut off Calibrator
CO-CAL	Etalon Seuil	 Calibrador de cut-off
00 0/12	Grenzwert Kalibrator	 Οριακός ορός Αντιδραστήριο βαθμονόμησης
	Calibrador de cut-off	A De altitue O austral
CONL	 Controllo positivo Contrôle Positif 	 Positive Control Control Positivo
CON+	Positiv Kontrolle	 Θετικός ορός ελέγχου
	Controlo positivo	
	♦ Controllo negativo	Negative Control
CON	 Contrôle Négatif 	 Control Negativo
CON-	 Negativ Kontrolle 	 Αρνητικός ορός ελέγχου
	 Controlo negativo 	
	♦ Calibratore	Calibrator
CAL	 ♦ Etalon ♦ Kalibrator 	 ♦ Calibrador ♦ Αντιδραστήριο βαθμονόμησης
ONE	Calibrador	• Αντοραστηρίο βαθμονομήσης
	Recupero	♦ Recovery
BC	Corrélation	♦ Recuperado
	♦ Wiederfindung	
		 Ανάκτηση
	♦ Recuperação	
	♦ Recuperacão♦ Coniugato	Conjugate
	♦ Coniugato♦ Conjugé	♦ Conjugate♦ Conjugado
CONJ	 ♦ Coniugato ♦ Conjugé ♦ Konjugat 	♦ Conjugate
CONJ	 Coniugato Conjugé Konjugat Conjugado 	 ♦ Conjugate ♦ Conjugado ♦ Σύζευγμα
	 Coniugato Conjugé Konjugat Conjugado Micropiastra rivestita 	 Conjugate Conjugado Σύζευγμα Coated microtiter plate
	 Coniugato Conjugé Konjugat Conjugado Micropiastra rivestita Microplaque sensibilisée 	 Conjugate Conjugado Σύζευγμα Coated microtiter plate Microplaca sensibilizada
	Coniugato Conjugé Konjugat Conjugado Micropiastra rivestita Microplaque sensibilisée Beschichtete Mikrotiterplatte	 Conjugate Conjugado Σύζευγμα Coated microtiter plate
	Coniugato Conjugé Konjugat Conjugado Microplastra rivestita Microplaque sensibilisée Beschichtete Mikrotiterplatte Microplaca revestida	 Conjugate Conjugado Σύζευγμα Coated microtiter plate Microplaca sensibilizada Επικαλυμμένη μικροπλάκα
MP	Coniugato Conjugé Konjugat Conjugado Micropiastra rivestita Microplaque sensibilisée Beschichtete Mikrotiterplatte Microplaca revestida Piastra ad aghi rivestita	 Conjugate Conjugado Σύζευγμα Coated microtiter plate Microplaca sensibilizada Επικαλυμμένη μικροπλάκα Coated pinplate
	Coniugato Conjugé Konjugat Conjugado Microplastra rivestita Microplaque sensibilisée Beschichtete Mikrotiterplatte Microplaca revestida	 Conjugate Conjugado Σύζευγμα Coated microtiter plate Microplaca sensibilizada Επικαλυμμένη μικροπλάκα
MP	Coniugato Conjugé Konjugat Conjugado Microplastra rivestita Microplaque sensibilisée Beschichtete Mikrotiterplatte Microplaca revestida Piastra ad aghi rivestita Pinplate sensibilisée	 Conjugate Conjugado Σύζευγμα Coated microtiter plate Microplaca sensibilizada Επικαλυμμένη μικροπλάκα Coated pinplate Pinplate sensibilizada
MP	Coniugato Conjugé Konjugat Conjugado Micropiastra rivestita Microplaque sensibilisée Beschichtete Mikrotiterplatte Microplaca revestida Piastra ad aghi rivestita Pinplate sensibilisée Beschichtete Pinplatte	 Conjugate Conjugado Σύζευγμα Coated microtiter plate Microplaca sensibilizada Επικαλυμμένη μικροπλάκα Coated pinplate Pinplate sensibilizada
PINP	Coniugato Conjugé Konjugat Conjugado Micropiastra rivestita Microplaque sensibilisée Beschichtete Mikrotiterplatte Microplaca revestida Piastra ad aghi rivestita Pinplate sensibilisée Beschichtete Pinplatte Pinplate revestida	 Conjugate Conjugado Σύζευγμα Coated microtiter plate Microplaca sensibilizada Επικαλυμμένη μικροπλάκα Coated pinplate Pinplate sensibilizada Επικαλυμμένη πλάκα Pin
MP	Coniugato Conjugé Konjugat Conjugado Micropiastra rivestita Microplaque sensibilisée Beschichtete Mikrotiterplatte Microplaca revestida Piastra ad aghi rivestita Pinplate sensibilisée Beschichtete Pinplatte Pinplate revestida Tampon de lavaggio Tampon de Lavage Waschpuffer	 Conjugate Conjugado Σύζευγμα Coated microtiter plate Microplaca sensibilizada Επικαλυμμένη μικροπλάκα Coated pinplate Pinplate sensibilizada Επικαλυμμένη πλάκα Pin Wash buffer
PINP	Coniugato Conjugé Konjugat Conjugado Micropiastra rivestita Microplaque sensibilisée Beschichtete Mikrotiterplatte Microplaca revestida Piastra ad aghi rivestita Pinplate sensibilisée Beschichtete Pinplatte Pinplate revestida Tampon de lavaggio Tampon de Lavage Waschpuffer Solucão de lavagem	 Conjugate Conjugado Σύζευγμα Coated microtiter plate Microplaca sensibilizada Επικαλυμμένη μικροπλάκα Coated pinplate Pinplate sensibilizada Επικαλυμμένη πλάκα Pin Wash buffer Solución de lavado Ρυθμιστικό διάλυμα πλύσης
PINP	Coniugato Conjugé Konjugat Conjugado Microplastra rivestita Microplaque sensibilisée Beschichtete Mikrotiterplatte Microplaca revestida Piastra ad aghi rivestita Pinplate sensibilisée Beschichtete Pinplatte Pinplate revestida Tampon de Lavage Waschpuffer Solucão de lavagem Tampone substrato	 Conjugate Conjugado Σύζευγμα Coated microtiter plate Microplaca sensibilizada Επικαλυμμένη μικροπλάκα Coated pinplate Pinplate sensibilizada Επικαλυμμένη πλάκα Pin Wash buffer Solución de lavado Ρυθμιστικό διάλυμα πλύσης Substrate buffer
MP PINP WASHB 50x	Coniugato Conjugé Konjugat Conjugado Micropiastra rivestita Microplaque sensibilisée Beschichtete Mikrotiterplatte Microplaca revestida Piastra ad aghi rivestita Pinplate sensibilisée Beschichtete Pinplatte Pinplate revestida Tampone di lavaggio Tampon de Lavage Waschpuffer Solucão de lavagem Tampone substrato Substrat	 Conjugate Conjugado Σύζευγμα Coated microtiter plate Microplaca sensibilizada Επικαλυμμένη μικροπλάκα Coated pinplate Pinplate sensibilizada Επικαλυμμένη πλάκα Pin Wash buffer Solución de lavado Ρυθμιστικό διάλυμα πλύσης Substrate buffer Tampón sustrato
PINP	Coniugato Conjugé Konjugat Conjugado Microplastra rivestita Microplaque sensibilisée Beschichtete Mikrotiterplatte Microplaca revestida Piastra ad aghi rivestita Pinplate sensibilisée Beschichtete Pinplatte Pinplate revestida Tampone di lavaggio Tampon de Lavage Waschpuffer Solucão de lavagem Tampone substrato Substrat Substrat	 Conjugate Conjugado Σύζευγμα Coated microtiter plate Microplaca sensibilizada Επικαλυμμένη μικροπλάκα Coated pinplate Pinplate sensibilizada Επικαλυμμένη πλάκα Pin Wash buffer Solución de lavado Ρυθμιστικό διάλυμα πλύσης Substrate buffer
MP PINP WASHB 50x	Coniugato Conjugé Konjugat Conjugádo Microplastra rivestita Microplaque sensibilisée Beschichtete Mikrotiterplatte Microplaque sensibilisée Beschichtete Mikrotiterplatte Microplaque revestida Piastra ad aghi rivestita Pinplate sensibilisée Beschichtete Pinplatte Pinplate revestida Tampone di lavaggio Tampon de Lavage Waschpuffer Solucão de lavagem Tampone substrato Substrat Substrat Substrat	 Conjugate Conjugado Σύζευγμα Coated microtiter plate Microplaca sensibilizada Επικαλυμμένη μικροπλάκα Coated pinplate Pinplate sensibilizada Επικαλυμμένη πλάκα Pin Wash buffer Solución de lavado Ρυθμιστικό διάλυμα πλύσης Substrate buffer Tampón sustrato Ρυθμιστικό διάλυμα υποστρώματος
MP PINP WASHB 50x SUB	Coniugato Conjugé Konjugat Conjugdo Micropiastra rivestita Microplaque sensibilisée Beschichtete Mikrotiterplatte Microplaca revestida Piastra ad aghi rivestita Pinplate sensibilisée Beschichtete Pinplatte Pinplate revestida Tampone di lavaggio Tampone de lavagem Tampone substrato Substrat Substrat Substrat Substrato Reagente bloccante	 Conjugate Conjugado Σύζευγμα Coated microtiter plate Microplaca sensibilizada Επικαλυμμένη μικροπλάκα Coated pinplate Pinplate sensibilizada Επικαλυμμένη πλάκα Pin Wash buffer Solución de lavado Ρυθμιστικό διάλυμα πλύσης Substrate buffer Tampón sustrato Ρυθμιστικό διάλυμα υποστρώματος Stop solution
MP PINP WASHB 50x SUB	Coniugato Conjugé Konjugat Conjugado Micropiastra rivestita Microplaque sensibilisée Beschichtete Mikrotiterplatte Microplaca revestida Piastra ad aghi rivestita Pinplate sensibilisée Beschichtete Pinplatte Pinplate revestida Tampone di lavaggio Tampone substrato Substrat Substrat Substrat Reagente bloccante Solution d'Arrêt	 Conjugate Conjugado Σύζευγμα Coated microtiter plate Microplaca sensibilizada Επικαλυμμένη μικροπλάκα Coated pinplate Pinplate sensibilizada Επικαλυμμένη πλάκα Pin Wash buffer Solución de lavado Ρυθμιστικό διάλυμα πλύσης Substrate buffer Tampón sustrato Ρυθμιστικό διάλυμα υποστρώματος Stop solution Solución de parada
MP PINP WASHB 50x	Coniugato Conjugé Konjugat Conjugado Microplaque sensibilisée Beschichtete Mikrotiterplatte Microplaque sensibilisée Beschichtete Mikrotiterplatte Microplaca revestida Piastra ad aghi rivestita Pinplate sensibilisée Beschichtete Pinplatte Pinplate revestida Tampone di lavaggio Tampon de Lavage Waschpuffer Solucão de lavagem Tampone substrato Substrat Substratuffer Substrato Reagente bloccante Solution d'Arrêt Stopreagenz	 Conjugate Conjugado Σύζευγμα Coated microtiter plate Microplaca sensibilizada Επικαλυμμένη μικροπλάκα Coated pinplate Pinplate sensibilizada Επικαλυμμένη πλάκα Pin Wash buffer Solución de lavado Ρυθμιστικό διάλυμα πλύσης Substrate buffer Tampón sustrato Ρυθμιστικό διάλυμα υποστρώματος Stop solution
MP PINP WASHB 50x SUB	Coniugato Conjugé Konjugat Conjugado Microplastra rivestita Microplaque sensibilisée Beschichtete Mikrotiterplatte Microplaca revestida Piastra ad aghi rivestita Pinplate sensibilisée Beschichtete Pinplatte Pinplate revestida Tampone di lavaggio Tampon de Lavage Waschpuffer Solucão de lavagem Tampone substrato Substrat Substrat Substrat Substrato Reagente bloccante Solucão de paragem	 Conjugate Conjugado Σύζευγμα Coated microtiter plate Microplaca sensibilizada Επικαλυμμένη μικροπλάκα Coated pinplate Pinplate sensibilizada Επικαλυμμένη πλάκα Pin Wash buffer Solución de lavado Ρυθμιστικό διάλυμα πλύσης Substrate buffer Tampón sustrato Ρυθμιστικό διάλυμα υποστρώματος Stop solution Solución de parada Αντιδραστήριο διακοπής αντίδρασης
MP PINP WASHB 50x SUB STOP	Coniugato Conjugé Konjugat Conjugado Microplaque sensibilisée Beschichtete Mikrotiterplatte Microplaque sensibilisée Beschichtete Mikrotiterplatte Microplaca revestida Piastra ad aghi rivestita Pinplate sensibilisée Beschichtete Pinplatte Pinplate revestida Tampone di lavaggio Tampon de Lavage Waschpuffer Solucão de lavagem Tampone substrato Substrat Substratuffer Substrato Reagente bloccante Solution d'Arrêt Stopreagenz	 Conjugate Conjugado Σύζευγμα Coated microtiter plate Microplaca sensibilizada Επικαλυμμένη μικροπλάκα Coated pinplate Pinplate sensibilizada Επικαλυμμένη πλάκα Pin Wash buffer Solución de lavado Ρυθμιστικό διάλυμα πλύσης Substrate buffer Tampón sustrato Ρυθμιστικό διάλυμα υποστρώματος Stop solution Solución de parada
MP PINP WASHB 50x SUB	Coniugato Conjugé Konjugat Conjugado Micropiastra rivestita Microplaque sensibilisée Beschichtete Mikrotiterplatte Microplaca revestida Piastra ad aghi rivestita Pinplate sensibilisée Beschichtete Pinplatte Pinplate revestida Tampone di lavaggio Tampon de Lavage Waschpuffer Solucão de lavagem Tampone substrato Substrat Substrat Substrat Substrato Reagente bloccante Solucão de paragem Tampone campione	 Conjugate Conjugado Σύζευγμα Coated microtiter plate Microplaca sensibilizada Επικαλυμμένη μικροπλάκα Coated pinplate Pinplate sensibilizada Επικαλυμμένη πλάκα Pin Wash buffer Solución de lavado Puθμιστικό διάλυμα πλύσης Substrate buffer Tampón sustrato Puθμιστικό διάλυμα υποστρώματος Stop solution Solución de parada Aντιδραστήριο διακοπής αντίδρασης Sample buffer